Good morning Year 2-18.03.20

Hope you're all well and ready for today's jobs. Well done if you completed some of the work yesterday. Try your best today to complete some of the tasks. We have added a general timetable for your day at home to help get into good routines for home learning.

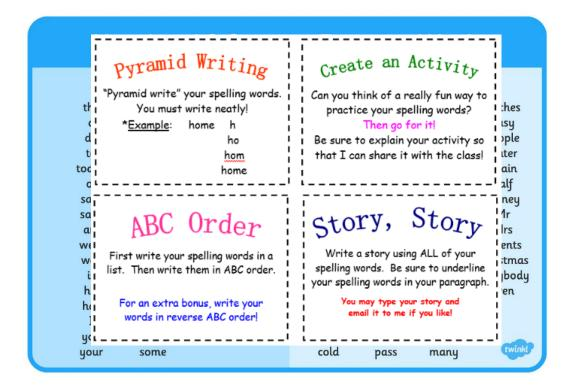
We would like to see these tasks so please remember to make it your very best work. Handwriting and presentation is as important at home as it is in school! Some tasks you may be able to complete on the computer/ iPads, others will be on paper or books.

If you have any questions, want to share your work, forgotten your password or need help you can email us here – <u>year2@stmarksce.org.uk</u>. We will be looking at this account regularly during school hours and look forward to hearing from you.

Have fun with your learning, Mrs Rosso, Miss Burgess, Miss Tamblyn, Mrs Tickle

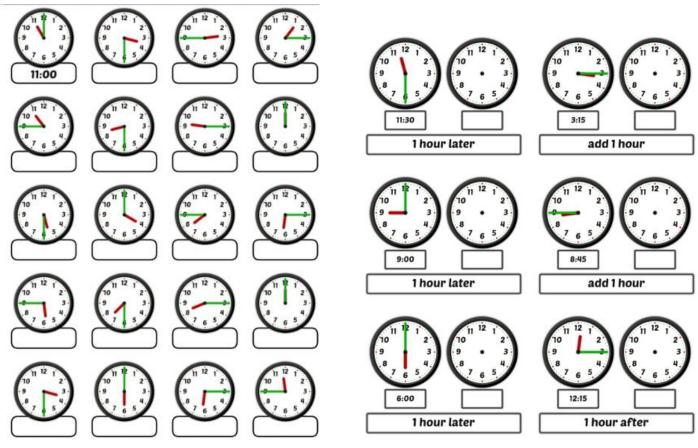
Daily tasks for today:

Continue to practice your weekly spellings, read for 20 minutes a day, and practice your 2, 5 and 10 times tables. You can also continue to practice the common exception words for Years 1 and 2, as well as practicing your handwriting.



Maths Task - Computer/iPad activity - https://ttrocks//tars.com

Challenge task: Can you read the times on the clocks below and write the time? Children should be able to state the time as '11 o'clock' or 'half past 3', but may need support in writing the digital times for these clocks. Then have a careful look at the clock faces on the next sheet. Can you work out what the time would be an hour later?



English Task

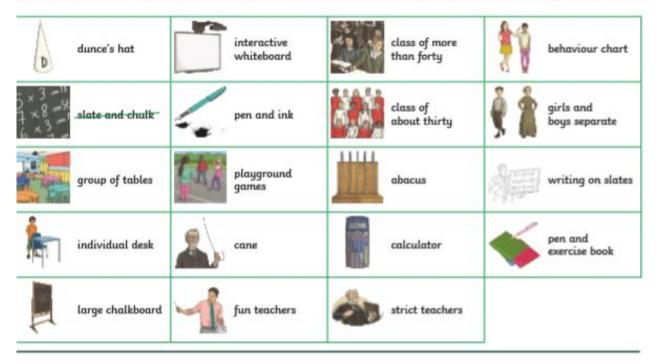
It's the Victorian times and your child has arrived at school for a morning of poetry recitals, reading, writing and arithmetic! In school today, the children are experiencing what a Victorian school day would have entailed. Perhaps you would like to act this out with your child (although not too realistically!), reciting poetry, practicing lines of handwriting, regular hand checks for cleanliness, and standing when an adult enters the room.

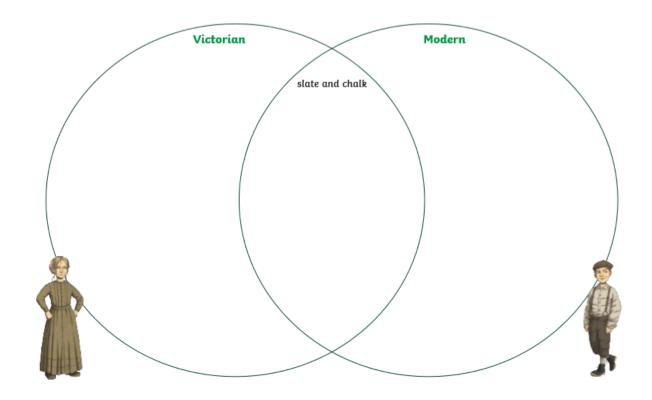
<u>Challenge task:</u> The children could then create a fact card about Victorian schools, using headings to organise their writing into sections. A PowerPoint will be attached to give further information about life in a Victorian school. Think carefully about presentation of writing, and accuracy of spelling, as well as using past tense to make writing accurate.

- Topic Task –
- <u>C</u>hallenge task: Can you use the information you have collected to compare Victorian schools with modern schools? Sort the pictures below into the Venn diagram by either printing and cutting the pictures or drawing them onto your own Venn diagram.

Comparing Victorian and Modern Schools

Compare Victorian and modern schools by completing the Venn diagram with the words below. One has already been done for you.





Suggested Daily Timetable:

To help establish a routine at home you could follow this, or use one from the main school website. If you have other versions please email them to us at the year 2 new email.

8:30- 9:00	Practice spellings and times tables.
9:00-9:20	Handwriting and reading
9.20-9.30	Wiggle break – fresh air
9:30- 10:30	English task provided
10:30-10:45	Snack and playtime
10:45- 11:55	Maths activity
11:55- 1	Lunch time
1-3:20	Extra-curricular activity provided (history, science, geography etc) Spelling practice ReadingInclude a break when it fits with you during the afternoon.