ANSWERS

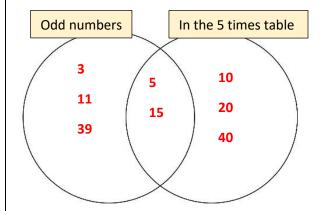


maths Focus: number properties, sorting diagrams

Helpful Hints: when sorting a number, 90 through each criteria and see which apply to your number to see where it fits, remember, numbers can 90 on the outside of a venn diagram!!

Level 1

Jack is sorting some numbers using the venn diagram below. Help him to know where to place them.

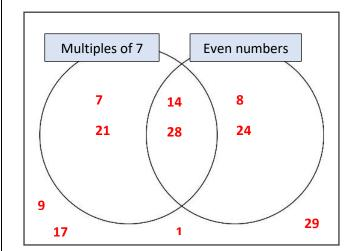


1. Place the following numbers in the correct place in the venn diagram.

3	5	10	11	15	20	39	40

Level 2

Jack is sorting some numbers using the venn diagram below. Help him to know where to place them.



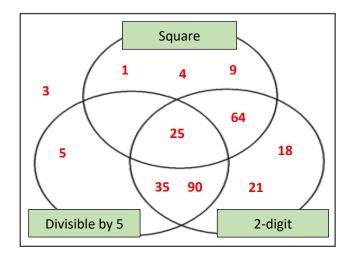
1. Place the following numbers in the correct place in the venn diagram.

1	7	8	9	14	17	21	24	28	29

2. Add your own number to each section of the venn.

Level 3

Jack is sorting some numbers using the venn diagram below. Help him to know where to place them.



1. Place the following numbers in the correct place in the venn diagram.

3 1 5 18 25 64 4 35 21 9 96

2. Add your own number to each section of the venn.